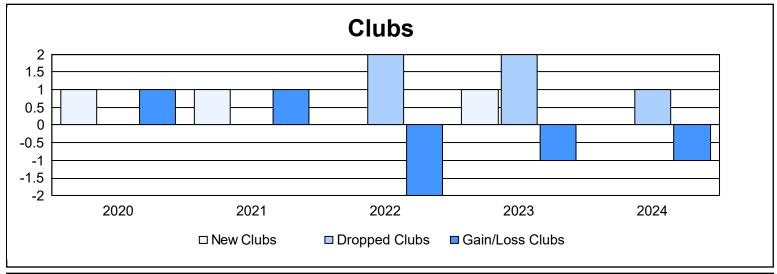
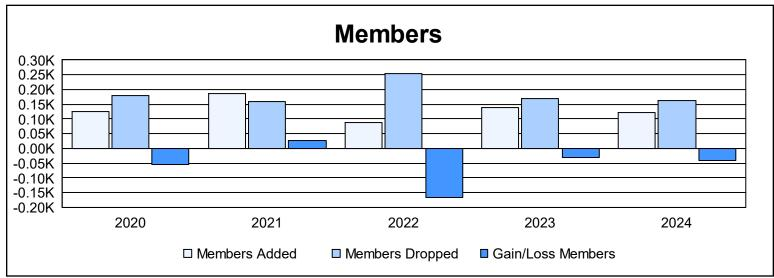
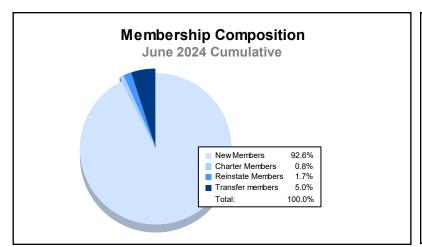
District 310 C

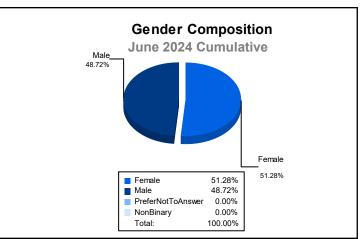
As of June 2024 Cumulative

Year	New Clubs	Dropped Clubs	Gain/ Loss Clubs	New Members	Charter Members	Reinstate Members	Transfer Members	Total Member Added	Total Members Dropped	Gain/ Loss Members
2019-2020	1	0	1	97	20	5	3	125	180	-55
2020-2021	1	0	1	140	24	18	3	185	159	26
2021-2022	0	2	-2	74	1	13	0	88	253	-165
2022-2023	1	2	-1	101	24	10	2	137	169	-32
2023-2024	0	1	-1	112	1	2	6	121	161	-40
Average	1	1	0	105	14	10	3	131	184	-53









MBR0065 Page 2 of 2 8/14/2024 5:23:01PM